# Gallagher | Bosch

## Motion Detectors

The Gallagher Bosch integration offers a state-of-the-art intrusion alarm solution with highly reputable and complementary technologies responding to real security breaches and ignoring costly false alarms sources, making it an ideal solution for small and medium business and enterprise applications.

#### Integration benefits

- Receive alarms from superior PIR detectors into Command Centre enhancing the capabilities and reliabilities of Command Centre's responding and reporting of genuine intrusion alarms.
- Minimize the time on the ladder for installers, to help you get the job done faster and more reliably.
- Rich portfolio from Standard to Tritech, which can be applied across from small to large buildings, and petfriendly models are selectable.
- Certified by AFNOR, CCC, EN50131-2-2 Grade 2 INCERT LII
- Allowing users to have all their security monitoring requirements in system and providing the ability to utilize Command Centre's powerful reporting capabilities.
- Reduce false alarms and improve catch performance

#### Integration features

- Pet-friendly models available
- Tritech model is available
- Wall-to-wall coverage
- Easy to install
  - Self-locking, two-piece enclosure means no more lost screws and an easy snap-to-lock installation.
  - Integrated biaxial bubble level eliminates the guesswork to ensure proper alignment, requiring one less installation tool.
  - The removable, gap-free, liftgate-style terminal strip reduces mounting time to mere seconds and prevents incorrect wiring to eliminate future services calls.
  - A flexible mounting height makes positioning the detector easy, and you get no-gap coverage without any optical or electronic on-site adjustments.
- A variety of options to suit different spaces and needs

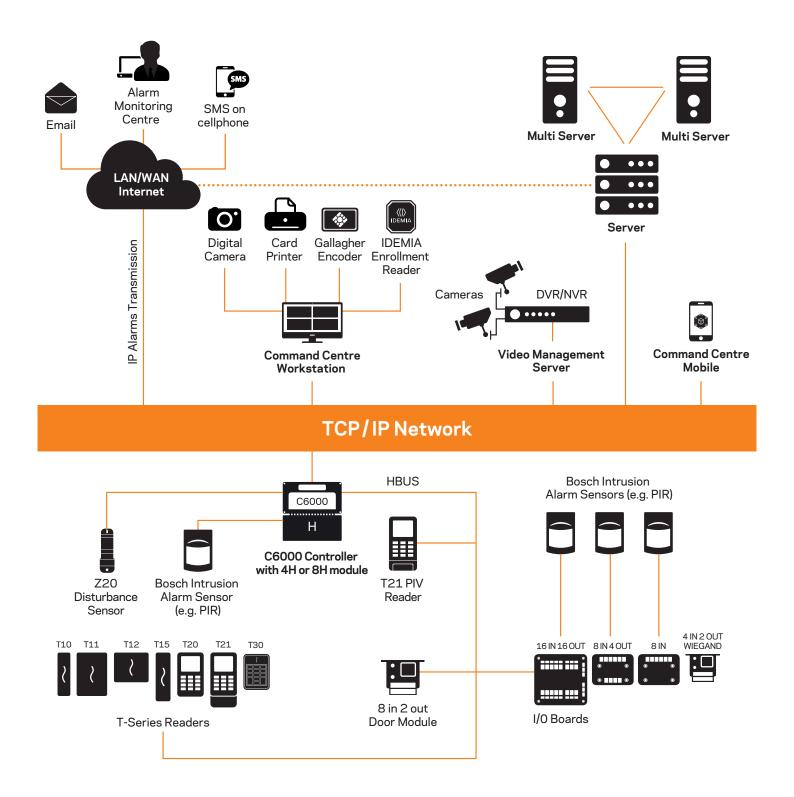






#### How the solution works

The integration between Bosch and Gallagher offers a range of Bosch Intrusion Alarm Sensors, all able to make use of Command Centre's powerful reporting and intrusion alarm monitoring capabilities.



### Technical specifications

	Blue Line Gen2 PIR Motion Detector	Blue Line Gen2 PIR Motion Detector - Pet Friendly	Blue Line Gen2 Quad PIR Detector	Blue Line Gen2 TriTech Motion Detector - Pet Friendly	Low Profile Ceiling Mount Motion Detector	
Part number	C501100	C501101	C501102	C501103	C501104	
Electrical						
Current (standby/alarm)	10 mA at 12 VDC				20 mA at 12 VDC	
Voltage (operating)	9 VDC to 15 VDC			10 VDC to 15 VDC		
Environmental						
Environment	Complies with EN50130-5 Class II Grade 2 Environ			EN5013 1 EN50131-2-4 Grade 2 Environmental Class II (G models)	Complies with EN50131-1 Grade 2	
Pet Immunity*		One or two pets up to 20 kg (45 lb) or numerous rodents		One or two pets up to 45 kg (100 lb) or numerous rodents		
Relative Humidity	0 to 95%, non-condensing. For UL Listed product installations, 0 to 85%, non-condensing					
Temperature (operating)	-30°C to +55°C (-20°F to +130°F) For UL Listed product installations, 0°C to +49°C (+32°F to +120°F)  G models = -20°C to +55°C (-4°F to +131°F)			-29°C to +49°C (-20°F tr +120°F) For UL Certificate installations, 0°C to+49°( (+32°F to +120°F)		
Mechanical						
Dimensions	105 mm x 61 mm x 44 mm (4.2 in. x 2.4 in. x 1.7 in.)				3.05 cm x 11.7 cm (1.2 ir x 4.6 in.)	
Material	High-impact ABS plastic				High-impact ABS plastic enclosure	
Radio Frequency Interference (RFI) Immunity	No alarm or setup on critical frequencies in the range from 150 kHz to 2 GHz at field strengths less than 30 V/m.				No alarm or setup on critic frequencies in the range from 26 MHz to 950 MHz 50 V/m	
Outputs	_	_	_	_	-	
Relay	Solid state, supervised, Form A normally-closed (NC) contacts rated for ≤100 mA, 25 VDC, 2.5 W, <20 Ω closed				Normally-closed reed related at 3.0 W, 125 mA at 7 VDC for resistive loads an protected by a 4.7 $\Omega$ resist in the common C leg	
Tamper	Normally-closed (NC) contacts (with cover on) rated for ≤100 mA, 25 VDC, 2.5 W Connect tamper circuit to 24-hour protection circuit.				Normally-closed cover activated tamper switch w separate terminals. Tampe contacts rated 1.25 mA at i VDC maximum.	
Mounting						
Height range	2.2 m to 2.75 m (7.5 ft to 9 ft)				2 m to 3.6 m (7 ft to 12 ft	

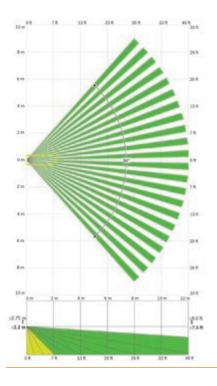
 $<sup>^{\</sup>star}$  Applies to the Pet Friendly models and only when the Pet Immunity feature is turned on. Note: The above models are currently only available in New Zealand.

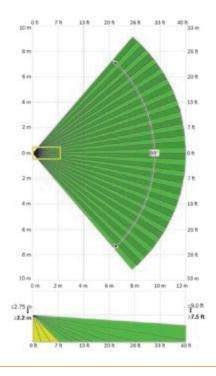
#### Coverage Patterns

Blue Line Gen2 PIR Motion Detector C501100

Blue Line Gen2 PIR Motion Detector - Pet Friendly C501101

Blue Line Gen2 Quad PIR Motion Detector C501102

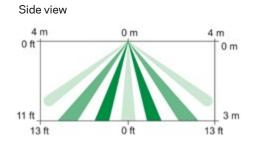


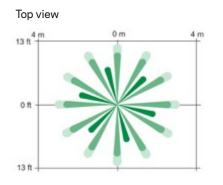


Blue Line Gen2 TriTech PIR Motion Detector - Pet Friendly C501103

#### 7 ft 13 ft 20 ft 26 ft 33 ft 40 ft 26 ft 8 m 6 m 20 ft 2 m 7 ft 0 ft 0 m 2 m 20 ft 6 m 26 ft 2 m 4 m 6 m 8 m 10 m 12 m ≤2.75 m ≤9.0 ft ≥2.2 m ≥7.5 ft 13 ft 20 ft 26 ft 33 ft 40 ft

Low Profile Ceiling Mount PIR Motion Detector  ${\tt C501104}$ 





#### **Gallagher World Headquarters**

181 Kahikatea Drive, Melville, Hamilton 3204 New Zealand

Phone +64 7 838 9800
Email security@gallagher.com









#### Regional Offices

Americas Asia Australia India Middle East South Africa +1877 560 6308 +852 3468 5175 +613 9308 7722

+61 3 9308 7722 +91 98 458 9292 +971 4 566 5834

+27 11 974 4740 +44 2476 64 123

#### Disclaimer

Please note that information contains in this document is intended for gener-information only. While every effort habeen taken to ensure accuracy as at the date of the document, there may be error or inaccuracies and specific details mabe subject to change without notice.

